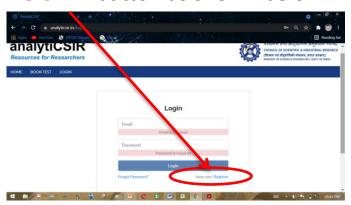
NOTE: Only use *Hotmail* Email ID for Registration.

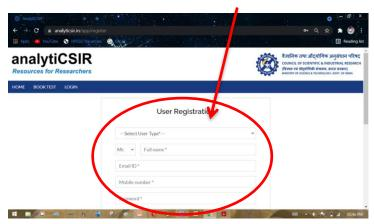
1. Open Google Chrome browser and open the Link in browser <u>analyticsir.in</u> and click **LOGIN** as shown below -



2. Click on the **REGISTER** button as shown below -

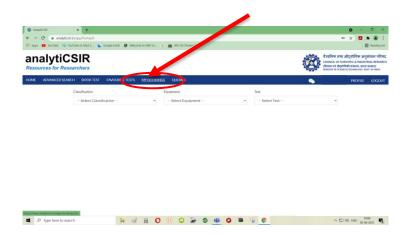


3. Complete and fill the details in the form as asked below -

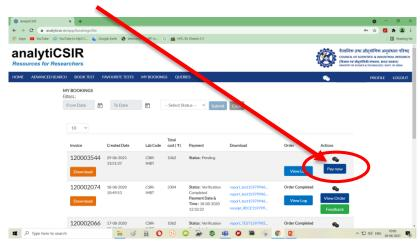


- 4. After filling up the details, submit the form. You will <u>receive an</u> <u>email</u> from anlyticsir.
- 5. Open the mail and **Click/Tap** on the link "Click here to verify".
- 6. Go back to Analyticsir.in home page and Login by entering email ID and password and proceed further for BOOK TEST and Payment.

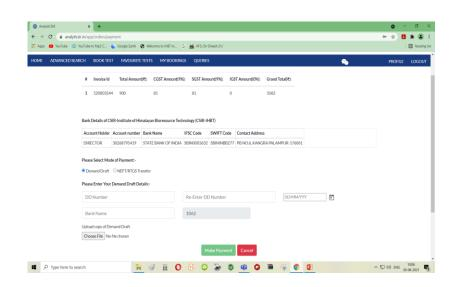
7. For payment update, Go to MY BOOKINGS section as shown below -



8. You will see your test bookings list. Click on the pending payment option PAY NOW.



9. After making the payment in Bank, Enter the Transaction Details in the form shown below, and click **MAKE PAYMENT** -



PAYMENT SAMPLE DETAILS FOR BILLING

Note: Sample should be sent to Sample Receiver along with payment details for receipt.

Sr. No.	Components	
1	Name	
2	Address	
3	Mobile No.	
4	Email ID	
5	Bank Account No.	
6	Bank Name (Branch)	
7	IFSC Code	
8	PAN No.	
9	GSTIN No.	